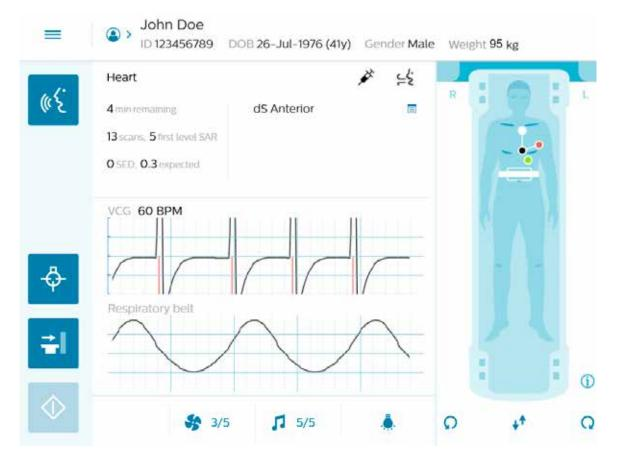


Guidance at your fingertips

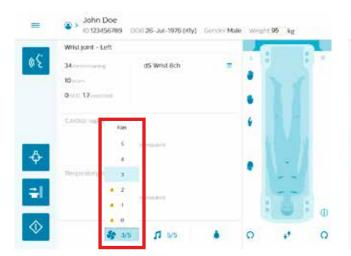
VitalScreen offers guidance and insights on the details of the current patient study. These two 12-inch interactive touchscreens provide information on exam duration, which coil to use, patient positioning, physiology signal captors (VCG & respiratory) and – if applicable – contrast usage and breath-hold guidance. Moreover, with VitalScreen, you can easily adjust patient position and start your exam at the patient with a single touch. When you close the door of the exam room, scanning will start instantaneously using SmartStart.



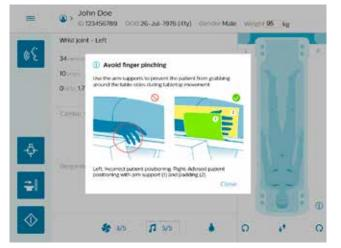
All information and guidance at a glance without the need to navigate between tabs.

-	John Doe ID 123456789 DOE 26-Jul-1976 (4ty) Dender Ma	ele Winght 95 ag	John Doe 10123456789 DOE 26-Jul-1976 (41y) Dender M	ade Wright 95 kg
- 24	West joint - Left		West joint - Left	
30	34 d5 Wrist 8ch	30 30	34 d5 Wrist 8ch	a Co
	10	- North	10	
	O LLD, 1.7 - manufact		01111 17-minuted	11
	Cardia: signal		Cardian segme	 •
	in the second	10 M M M	Miningham	
- \$ -	No.2 - COLUMN D	÷	Pactorial and	
	Pergenetory signal	e	Persperatory signal	9
÷				
	10.0 10.000000		101110-001	: · · : •
\Diamond				
\sim	Sp 3/5 /2 5/5 ♠.	o 🔹 o	St 3/5 ₽ 5/5 ▲	0 + 0

Because every patient is different, an exam strategy sometimes needs to be changed on the spot. With only one click, the position of the patient can be switched from head-first to feet-first or vice versa. In case of upper extremity studies the hand and arm positions can be adjusted just as easily.



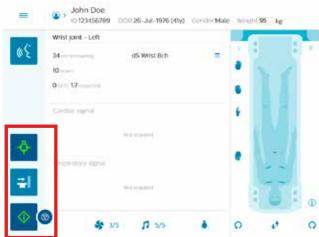
To support patient comfort, ventilation is set to a recommended setting. This can be changed with a simple touch, based on patient preference.



If needed, VitalScreen provides the operator with important guidance for patient positioning.



Detailed information about contrast injection protocols is readily available through display on VitalScreen.



As soon as the exam-room door is closed, SmartStart automatically starts the scanning procedure.

VitalScreen

System	Ingenia Elition X		
Display size	12 inch		
Capacitive Multi-Touch	Yes		
Supports medical gloves	Yes		
Glass	Chemically hardened		
CPU	Dual Core		
Operating system	Windows 10		
Height position	2 height positions (1300 and 1400 mm)		
Number of displays	2 (left side and right side of the gantry)		
Patient information	Name, date of birth, gender, age, weight, patient ID number		
Protocol information	Total exam time, number of scans, SAR, SED, breath holds, contrast media		
Coil information	Recommended coil is listed. Coil connection status is displayed		
Patient position	Recommended patient position is displayed		
Extremity laterality	As stored in selected ExamCard		
Change patient position at gantry	Yes		
Change patient weight at gantry	Yes		
Patient privacy function	Yes (auto-hide patient details)		
Display cleaning mode	Yes		
Contrast administration	Contrast agent type and dose is displayed		
VCG signal display	Signal available when VCG is applied		
Respiratory signal display	Respiratory signal is displayed		
Ventilation	Current level is displayed with possibility to adjust		
Audio level	Current sound level is displayed with possibility to adjust		
Light control	Current light mode is displayed with possibility to switch on/off		
AutoStart	Start the exams upon closure of the examination room's door		
Help	Help function can be accessed at the gantry		

© 2018 Koninklijke Philips N.V. All rights reserved. Specifications are subject to change without notice. Trademarks are the property of Koninklijke Philips N.V. or their respective owners.

