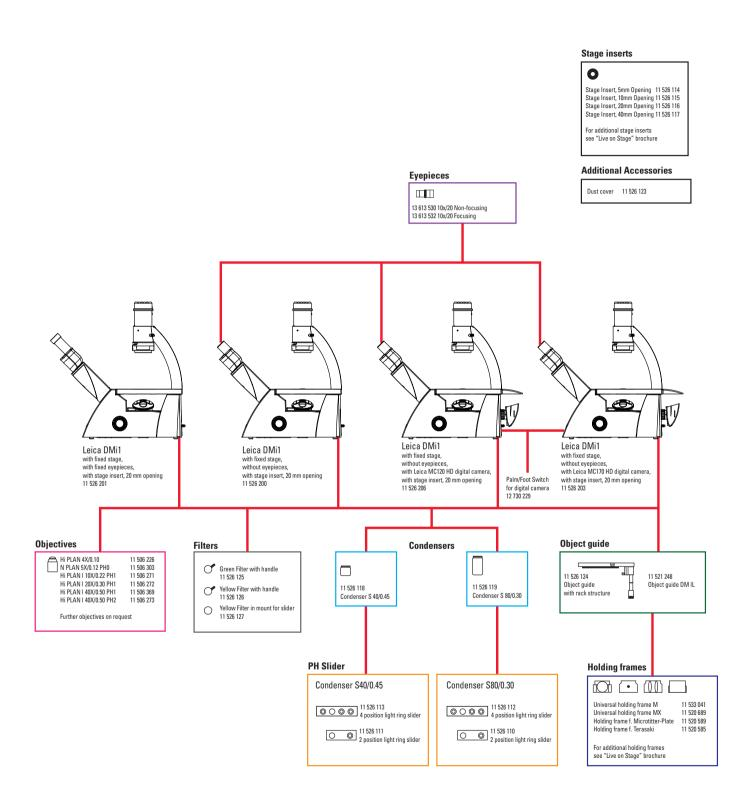
### Living up to Life





# Leica DMil System Diagram



### Leica DMil Product Features

#### TRANSMITTED LIGHT ILLUMINATION

- 5W LED illumination with up to 20 years life cycle (40 working hours / week), offers wide power range from 110-240V/50-60Hz
- Automatic intensity adjustment of illumination to phase contrast and brightfield
- 2 hour auto-off for enhanced safety and extended life cycle
- Illuminated on / off switch
- Constant color temperature, no flash or color changes
- No heat development, ideal environment for specimens

#### PHASE CONTRAST

- For all magnification levels between 5x and 63x
- For all Leica DMi1 condensers
- No installation or adjustment required

## UNIQUE CONDENSER MOVEMENT MECHANISM

- Simple exchange of S40 for S80 condenser within a few steps
- No need for removal of the whole illumination arm

#### S40/0.45 CONDENSER

- High resolution for clear distinction of adjacent cell structures
- Up to 50 mm working distance

#### S80/0.30 CONDENSER

- 80 mm working distance with N.A. 0.30
- Allows the use of large flasks without sacrificing optical quality

#### DIGITAL HDMI CAMERA VERSION

- 2.5 or 5 megapixel camera
- Camera mounted on the back of the stand provides clear view of specimens
- Integrated C-mount, no trinocular tube needed
- HDMI port to connect directly with HDMI monitor, no need for a PC
- SD card for immediate storage of images / movies and easy transfer
- LAS software core version for basic analysis and annotations on connected PC

#### **DESIGN AND STABILITY**

- Durable stage extends life of microscope
- Rugged all-metal base and low center of gravity provide a stable platform to maintain cell viability
- Space-saving design
- Plenty of room for access to sample
- · Low stage height

#### **COMPATIBILITY**

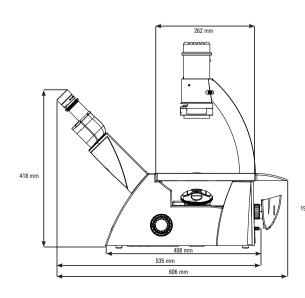
- Compatible with Leica DM IL components: objectives, eyepieces, condensers, object guides, and accessories
- Offers flexibility and cost savings by using existing Leica components across platforms

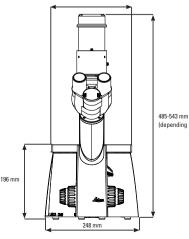
#### **OUTSTANDING OPTICS**

- HC optics, compatible with high-end components
- Field of view: 18 mm or 20 mm

#### **ERGONOMICS**

- Simple and intuitive operation
- Ergonomic design suitable for daily use
- All controls are easy to reach
- Unobstructed view of the specimen





212 mm

(depending on condenser)

### www.leica-microsystems.com



The statement by Ernst Leitz in 1907, "With the user, for the user," describes the fruitful collaboration with end users and driving force of innovation at Leica Microsystems. We have developed five brand values to live up to this tradition: Pioneering, High-end Quality, Team Spirit, Dedication to Science, and Continuous Improvement. For us, living up to these values means: Living up to Life.

П	IFF	SCI	F٨	ICE	DIV	121	NO

The Leica Microsystems Life Science
Division supports the imaging needs of
the scientific community with advanced
innovation and technical expertise for the
visualization, measurement, and analysis
of microstructures. Our strong focus on
understanding scientific applications puts
Leica Microsystems' customers at the
leading edge of science.

#### YOUR LOCAL DEALER

SPECIFICATIONS					
Optical system	• Infinity corrected (HCS)				
Power	<ul><li>Input: 100 – 240V AC, 50 / 60Hz</li><li>Output: 5V DC</li></ul>				
Contrast methods	Transmitted light: Brightfield, Phase Contrast				
Transmitted light axis	<ul> <li>Integrated 5W LED Illumination manual adjustment of         <ul> <li>Brightness</li> <li>Aperture diaphragm</li> <li>Automatic power shutoff (adjustable)</li> </ul> </li> </ul>				
Tube	With fixed eyepieces FOV 18     For exchangeable eyepieces FOV 20				
Focus	• Coarse and fine focusing, travel range 9 mm, min. adjustment: 2 µm				
Objective nosepiece	Manual, 4 position, for objectives with M25 thread				
Stage	<ul> <li>Fixed stage: (LxW) 262 mm x 212 mm</li> <li>Attachable object guide for fixed stage (option)</li> </ul>				
Condenser	<ul> <li>\$80 / 0.30 condenser or</li> <li>\$40 / 0.45 condenser (interchangeable)</li> </ul>				
Phase contrast slider	<ul> <li>2 position slider (BF/PH1) for S40 or for S80 condenser</li> <li>4 position slider (BF/PH0/PH1/PH2) for S40 or for S80 condenser</li> </ul>				
Camera	<ul><li>Leica MC120 (2.5 megapixels)</li><li>Leica MC170 (5.0 megapixels)</li></ul>				

Active worldwide		Tel.	Fax
Australia · North Ryde	+6	2 8870 3500	2 9878 1055
Austria · Vienna	+43	1 486 80 50 0	1 486 80 50 30
Belgium · Diegem	+32	2 790 98 50	2 790 98 68
Canada · Concord/Ontario	+1	800 248 0123	847 236 3009
Denmark · Ballerup	+45	4454 0101	4454 0111
France · Nanterre Cedex	+33	811 000 664	1 56 05 23 23
Germany · Wetzlar	+49	64 41 29 40 00	64 41 29 41 55
Italy · Milan	+39	02 574 861	02 574 03392
Japan · Tokyo	+81	3 5421 2800	3 5421 2896
Korea · Seoul	+82	2 514 65 43	2 514 65 48
Netherlands · Rijswijk	+31	70 4132 100	70 4132 109
People's Rep. of China · Hong Kong	+852	2564 6699	2564 4163
People's Rep. of China · Shanghai	+86	21 6039 6000	21 6387 6698
Portugal · Lisbon	+351	21 388 9112	21 385 4668
Singapore	+65	6550 5992	6564 5955
Spain · Barcelona	+34	93 494 95 30	93 494 95 32
Sweden · Kista	+46	8 625 45 45	8 625 45 10
Switzerland · Heerbrugg	+41	71 726 34 34	71 726 34 44
United Kingdom · Milton Keynes	+44	800 298 2344	1908 246312
USA · Buffalo Grove/Illinois	+1	800 248 0123	847 405 0164

